
systems office furniture

by ambient concept



VESTA series

A new open plan office system that combines amazing features with cost efficient components. The system consisting in a metal structure with beams and wooden legs that support work surfaces 18mm thick with bevelled edges.



GREATER DIVERSITY

2D2F fixed pedestal

Designed to meet the most diverse environmental and stylerelated needs.

Vesta allows your workplace to be customised for your optimal work productivity whilst combining modularity and flexibility for a clean and linear design.

category: SYSTEMS FURNITURE

sub-category: **DESK-BASED SYSTEMS**

FOCUS / SHARE planning mode:

work mode:

OPEN PLAN

IT IN


series name: VESTA

wooden support leg

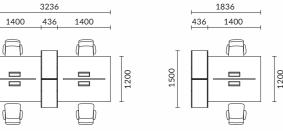
STYLE THAT PERFORMS

Its high performance design features gently tapered base, shared storage elements and divider screen panel, all working together to provide unparalleled value for a complete environment.

0







BETTER TOGETHER

Vesta maximizes density requirements and user comfort to accommodate growing and changing teams. When Vesta creates effortless integration and assembly, it supports a variety of configurations to support greater personalization.

1400

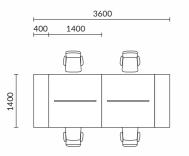


work environments.



GREATER EFFICIENCY

Vesta attentively accommodates workers' needs today with a wide range of applications and support the most dynamic





ENDLESS POSSIBILITIES

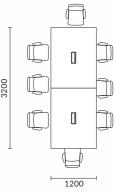
Vesta offers innovative solutions due to its linear design and flexibility. From individual to collaborative workspaces and ultimately managerial spaces, the possibilities of arranging the layout in your office are endless.

MAXIMIZE EFFICIENCY

Vesta's contemporary design adds a sophisticated architectural element to executive spaces. With its adaptable design, it brings practicality and style in your office.

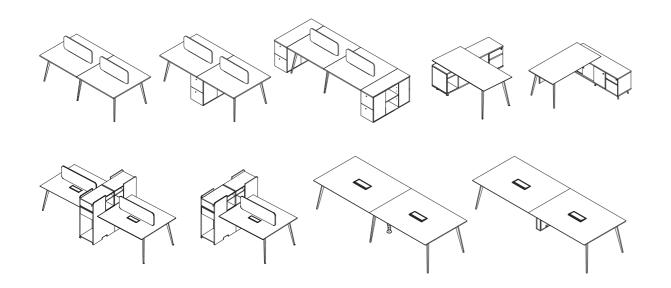






WORKSPACE SOLUTIONS

cluster of 2, cluster of 4, executive desk, meeting table



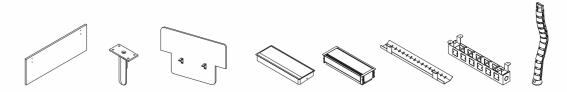
WORKSUFACE & SUPPORT

bevelled edges main top, bevelled edges main top with center hole for hanging divider, side wooden leg, middle wooden leg, short wooden leg, connection bracket, U-bracket, connection beam, side cabinet support



ACCESSORIES

modesty panel, modesty panel bracket, hanging divider fabric panel, plastic cable cap, metal power point box, underneath wire tray, wire truncking race way, vertebra cable duct



DETAILS





wooden leg

bevelled edge top fabric divider panel





cable cap

Ambient Concept reserves the right to make changes, at any point of time, without prior notice, in design, colours, materials, specifications, features, functions and models etc.

STRUCTURE & COMBINATIONS

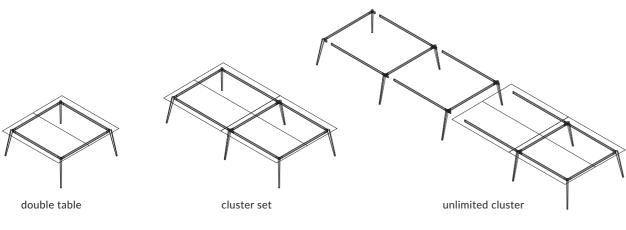




single table

linear set

unlimited linear





2D2F fixed pedestal

modesty panel

STATEMENT OF LINE

All worksuface sizes and shapes are available in melamine faced chipboard with 18mm beveled edges (on user's side).

Cutout is optional for plastic cable cap, metal power point box and grommet cap which are ordered separately.

WORKSURFACES



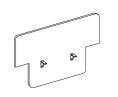
with center hole for screen divider panel


depth 1200, 1400mm

depth 1600mm



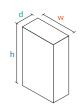
WORKSURFACE SCREENS





height 725mm

STORAGE





width 400mm depth 600 height 725mm



width 436mm depth 750 height 750mm height 1200mm

black



custom built-in cabinets

COLOURS

worksurface colours





hazel maple

alon

width 400mm

depth 1400





lacquer and chrome lining



AMBIENT CONCEPT SDN BHD (1069438-A)

No.2, Jalan Gelen K U19/K, Megamas Business Centre, 47000 Sungai Buloh, Selangor Darul Ehsan, Malaysia TEL. +6 03 6140 8560 / 03 6140 8561 / 03 6140 8562 | FAX. +6 03 6151 8560 EMAIL. sales@ambientconcept.com.my | www.ambientconcept.com.my